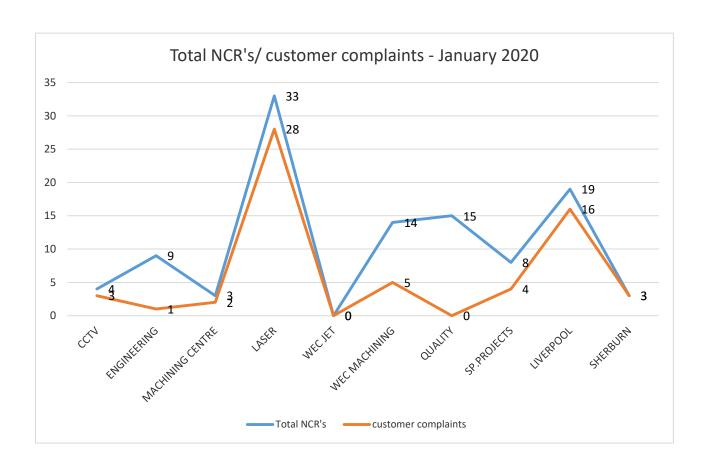
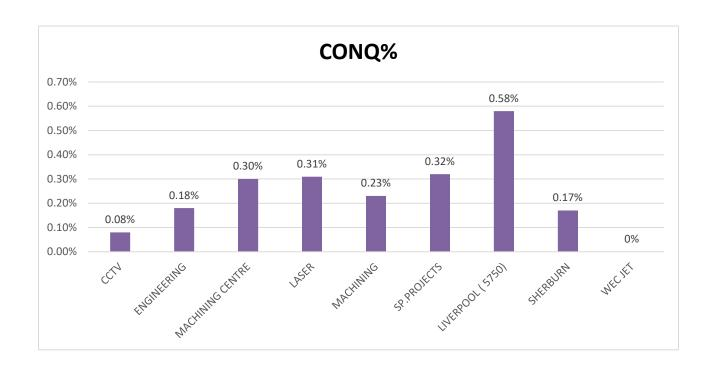
WEC NEW DASHBOARD

January 2020

NCR/customer complaints

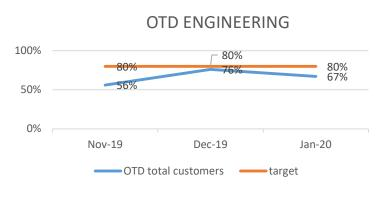


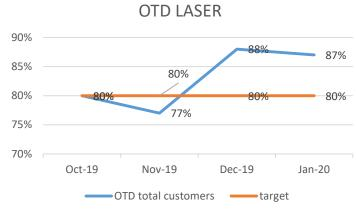
COST OF NON-QUALITY-YTD

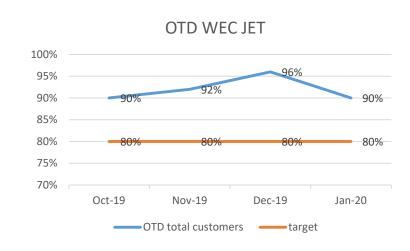


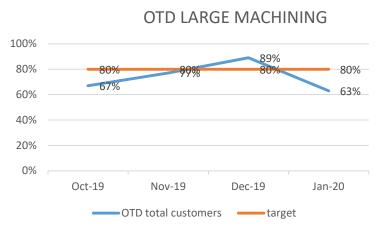
To a target of <1%

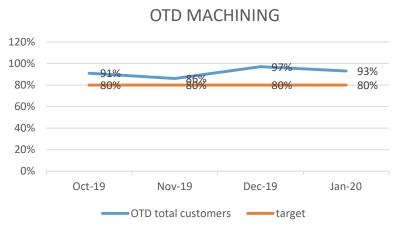
OTD PER DEPARTMENT JANUARY 2020

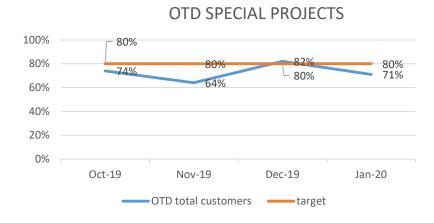








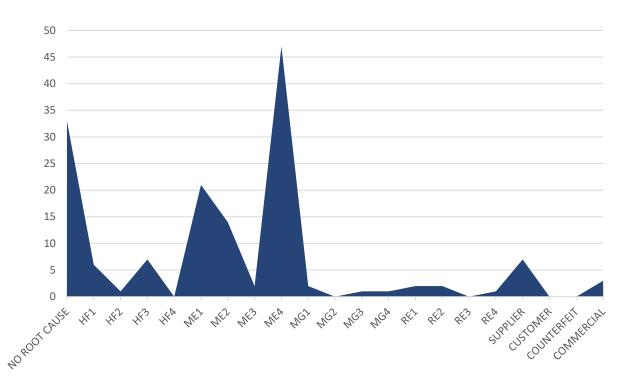




Root causes

	ROOT CAUSES JANUARY 2020																					
																					cou	
																			SUPPLI	custo	NTER	СОММЕ
0	DEPARTMENT	NO RO	HF1	HF2	HF3	HF4	ME1	ME2	ME3	ME4	MG1	MG2	MG3	MG4	RE1	RE2	RE3	RE4	ER	MER	FEIT	RCIAL
T	OTAL WEC GROUP	33	6	1	7	0	21	14	2	47	2	0	1	1	2	2	0	1	7	0	0	3

ME4= INADEQUATE VERIFICATION AND VALIDATION



CauseGroup RootCause		CauseCode	CauseTitle							
Resources	RE1-Resources-IPC	RE1	Inadequate people capability							
Resources	RE2-Resources-IOI	RE2	Inadequate operating infrastructure							
Resources	RE3-Resources-IOE	RE3	Inadequate operating environment							
Resources	RE4-Resources-IPE	RE4	Inadequate provision of equipment							
Management	MG1-Management-LTP	MG1	Lack of training provision							
Management	MG2-Management-URR	MG2	Unclear roles and responsibilities							
Management	MG3-Management-IOG	MG3	Inadequate organisational governance							
Management	MG4-Management-IC	MG4	Inadequate communication							
Methods	ME1-Methods-LOPC	ME1	Lack of operational planning and control							
Methods	ME2-Methods-IDI	ME2	Inadequate documented information							
Methods	ME3-Methods-ICDI	ME3	Inadequate control of documented information							
Methods	ME4-Methods-IVP	ME4	Inadequate verification or validation of process, product or service							
Human Factors	HF1-HumanFactors-LC	HF1	Lack of attention or concentration							
Human Factors	HF2-HumanFactors-PS	HF2	Pressure and stress							
Human Factors	HF3-HumanFactors-D	HF3	Distraction							
Human Factors	HF4-HumanFactors-F	HF4	Fatigue							